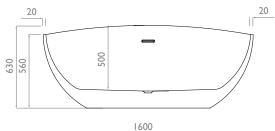
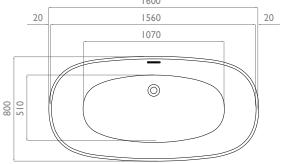




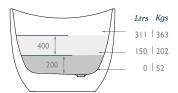


Dimensions:





Fill information:



Note:

Minimum installation void required for trap and waste is Omm below floor level.

Foreword:

A unique bath design, combining the space-saving benefit of a shower bath and the luxury of an open-ended freestander.

Features:

Variable profile edge - shower bath with un-fitted chrome twist overflow and pop-up waste. Manufactured using 4.2mm Lucite™ acrylic material complete with Lifetime guarantee.

Dimensions:

1600mm × 800mm × 630mm LxWxH

Further Info:

Full specifications, fitting instructions and 3D data files are available as PDFs and SKP files online. Other information for architects, specifiers and interior designers available on request.

Weight:

Gross 60g - Net 52kg

Also see:

Waters Space shower screens and bath filler options

Goes well with:

Villeroy & Boch™ Duravit™ Subway, Subway 2 Starck, Architec

