

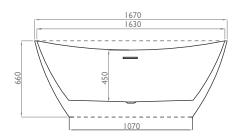


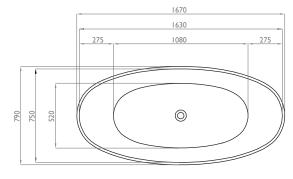
1670mm - Specification

Ltrs Kgs 265 | 312 143 | 191 0 | 45



Dimensions:



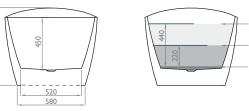


As our baths are individually hand made dimensions may vary +/- 5mm & upon close inspection a fine joint line maybe seen due to there two part construction

GOES WELL WITH:

Recommendations are suggestions of third party products that complement our baths, they are not an endorsement of our product. Product and brand names are copy-write of the identified manufacturers. Other brand are available.

Fill information:



Features:

20mm profile edge - free-standing bath with a slimline stainless steel overflow and recessed push lock waste. Manufactured using 100% Lucite™ acrylic material complete with a Lifetime guarantee.

Dimensions:

1670mm x 790mm x 450/660mm LxWxH

Weight:

Gross 56kg - Net 48kg

Goes well with:

Subway, Subway 2, Aveo. Starck, Architec. Villeroy & Boch™ Duravit[™]

Further Info:

Full specifications, fitting instructions and 3D data files are available as PDF's and SKP files online. Other information for architects, specifiers an interior designers available on request.

www.watersbaths.co.uk -