

Technical Data Sheet

Product Code: MLE500, MLE510, MLE520

Product name: Intense, Oracle, Reveal Illuminated Mirror

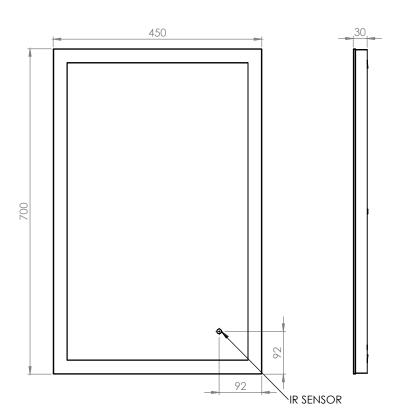


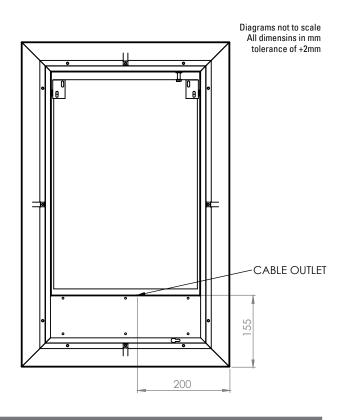
Features

- LED Technology
- Demister Pad
- IR Sensor
- Ultra Slim Profile
- Can be Hung Portrait or Landscape

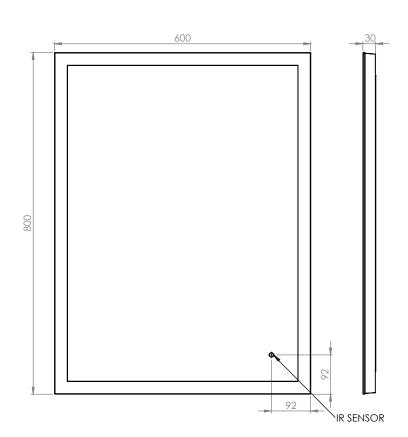
■ ROPER RHODES

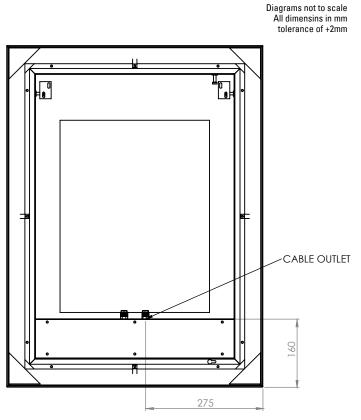
Dimensions - Oracle





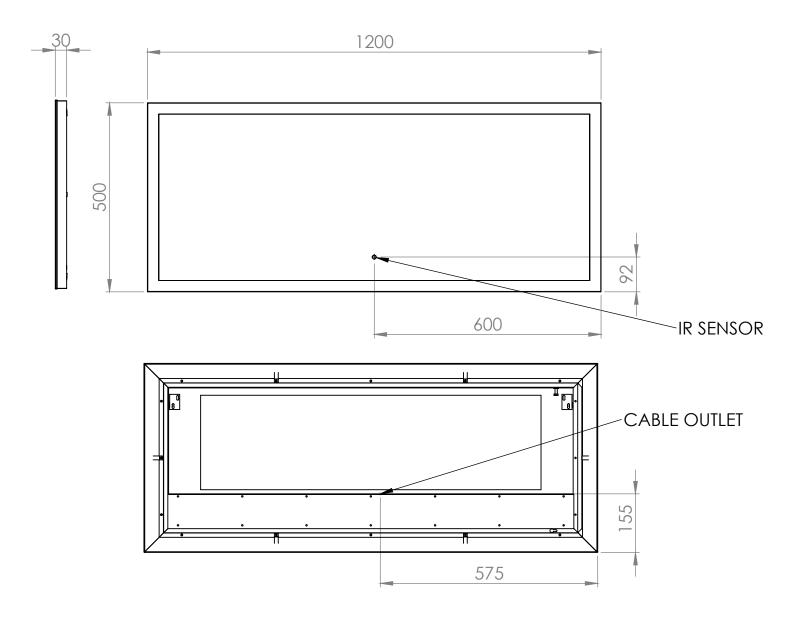
Dimensions - Intense





Dimensions - Reveal

Diagrams not to scale All dimensins in mm tolerance of +2mm





FAQ (Applies to all Mirrors)

Is the mirror IP44 rated? Yes it can be placed in Zone 2.

Can the mirror be hung portrait & Landscape? Yes

What size fuse should I use? We cannot recommend fuse size as each installation is different a qualified Electrician should be consulted in accordance with IEE 7671

Is the mirror fitted with a mains cable? Yes the cable length is 500mm.

What is the wattage of the light? Intense = 30 Watts, Oracle = 23.4 Watts, Reveal = 36.6 Watts

What is the output of the demister pad? Intense = 39.38 Watts, Oracle = 34.88 Watts, Reveal = 56.25 Watts

Can the LED lighting be replaced? Yes we offer spares and instruction on how to replace them.

Does the mirror have an energy rating? The mirror has an energy rating for the LED lighting used only in accordance with EU 874-2012. This LED's used in this product are rated is 'A'.

What is the thickness of the mirror glass? 5mm and it is film backed for additional safety

Does the mirror have a shaver socket? No

Where is the IR sensor located? Refer to above drawing

Can the IR sensor be re-positioned? No

How do I turn on the demister pad? The demister pad is activated when the light on the mirror is turned 'ON'.

Once the light is turned 'OFF' the demister pad is switch off.

How do you fix the mirror to the wall? Brackets are supplied and raw plugs to secure, refer to enclosed instructions for further details.

Where is the mains cable entry located? Refer to above drawing.