PRODUCT DATA SHEET





PRODUCT CODE

LI110DNF

RANGE

Limit

DESCRIPTION

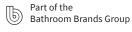
Limit Basin Monobloc Brushed Brass

WEBSITE LINK Click Here

CATEGORY	Brassware	
WARRANTY DETAILS	15 Years	
COLOUR	Brushed Brass	
FINISH APPLICATION	PVD	
PRIMARY MATERIAL	Brass	
INSTALL TYPE	Basin Mounted	
PRODUCT WIDTH MM	50	
PRODUCT HEIGHT MM	143.6	
PRODUCT DEPTH MM	189	
PRODUCT NET WEIGHT KG	1.5	
STANDARDS	BS EN 200:2008	

MINIMUM PRESSURE (BAR)	1				
MAX WORKING PRESSURE (BAR)	5				
HEADWORK	35mm Single lever ceramic cartridge				
SPOUT PROJECTION	138				
SWIVEL SPOUT	No				
INLET CONNECTIONS THREAD	G1/2"				
FLOW REGULATOR	Cache				
WASTE INCLUDED	No				
ANTI-SCALD	No				
ENERGY SAVING	No				
SHOWER HOSE & HANDSET ARE INCLUDED	No				

PRESSURE (BAR)	0.2	0.5	1	2	3	4	5
PRIMARY FLOWRATE			3.24	4.61	5.42	5.54	6.05
HANDSET FLOWRATE							
MASSAGE FLOW RATE							
AIR FLOW RATE							
WIRE FLOW RATE							
WATERFALL FLOW RATE							
MIST FLOW RATE							
HANDSPRAY FLOW RATE							

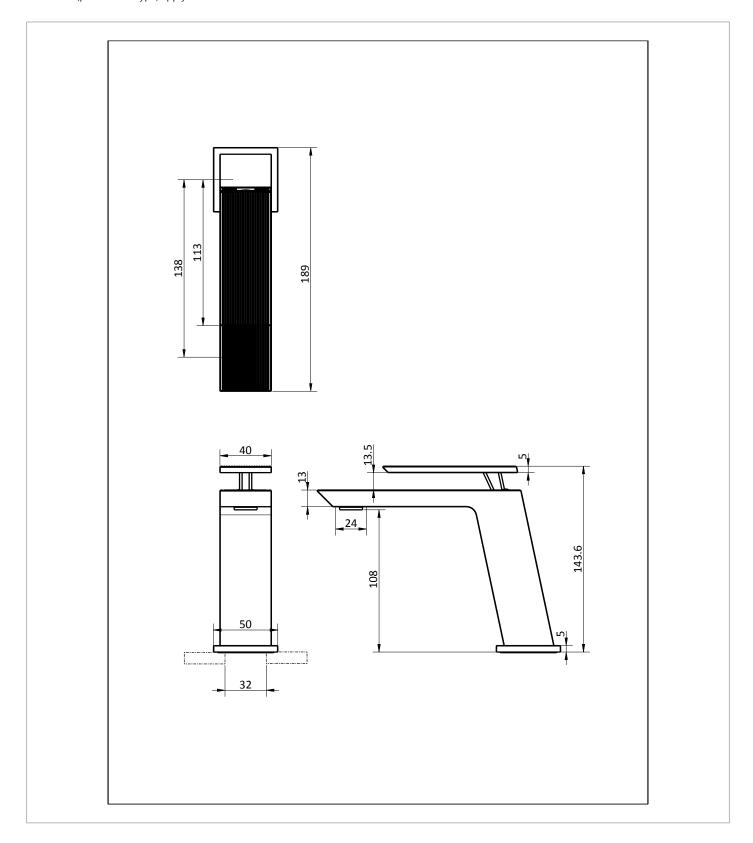




TECHNICAL DIMENSIONS

Dimensions in mm unless otherwise specified.

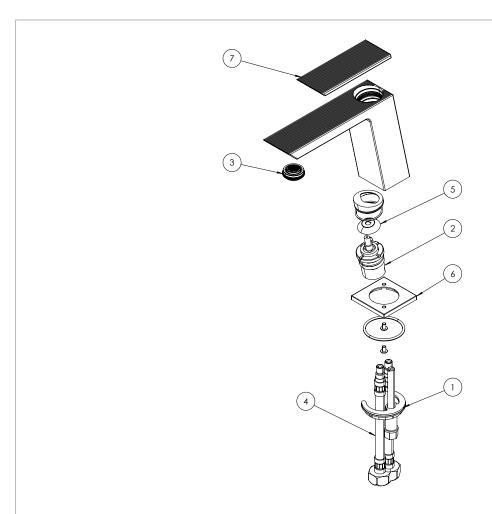
Tolerances (per material type) apply.





SPARES LIST

Only the parts labelled are available as spares.



NUMBER	PART CODE	DESCRIPTION				
1	721000	Limit 110 & 112 Clamping Set				
2	810170	Limit 110 & 112 Cartridge				
3	821401	Limit 110/112/130/135 Aerator				
4	834200	Limit 110 & 112 Felxible Tails				
	723603C	Limit 110 & 112 Cartridge Cover Chrome				
5	723603F	Limit 110 & 112 Cartridge Cover Brushed Brass				
	723603M	Limit 110 & 112 Cartridge Cover Matt Black				
	932601C	Limit 110 & 112 Base Plate Chrome				
6	932601F	Limit 110 & 112 Base Plate Brushed Brass				
	932601M	Limit 110 & 112 Base Plate Matt Black				
	957501C	Limit 110 & 112 Lever Chrome				
7	957501F	Limit 110 & 112 Lever Brushed Brass				
	957501M	Limit 110 & 112 Lever Matt Black				

