

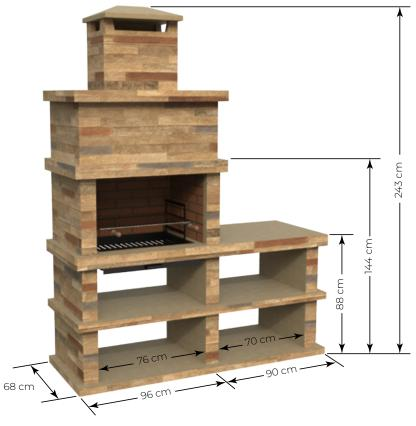
# Ref. 461



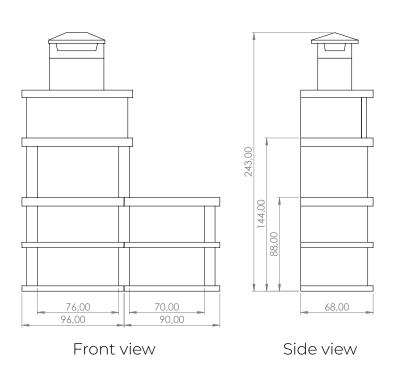


Ref **461** 

Transport 1 Plt
Weight 880 kg










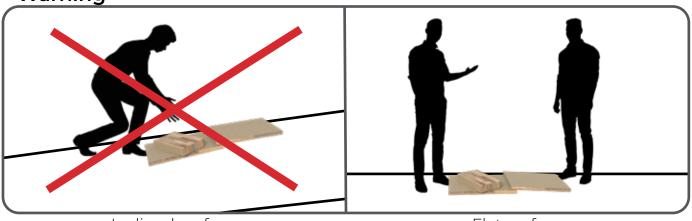
### **Required tools**



Warning



Warning

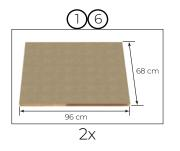


Inclined surface

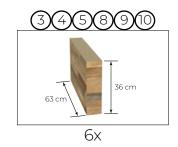
Flat surface

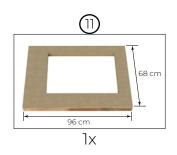


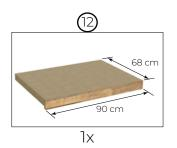
#### List of parts

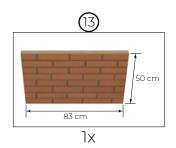


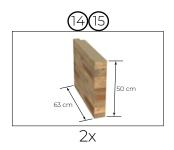


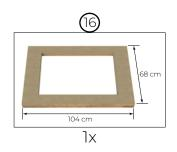


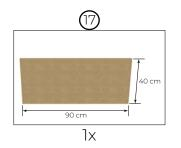


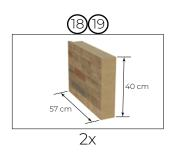







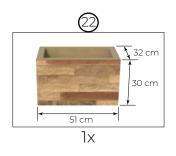












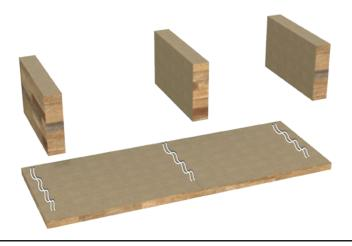










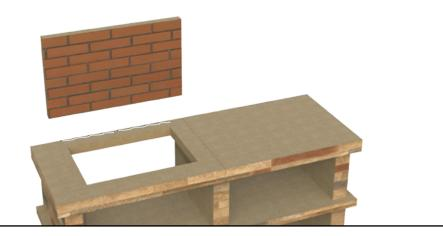
## Assembly

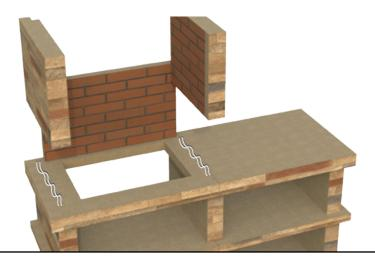






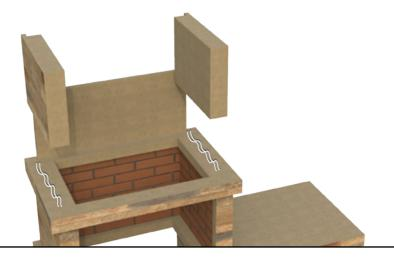





























#### **Barbecue Safety and Warnings**

- 1. Position seating at a reasonable distance from the fire, and always keep children and pets at least 1 metre away.
- 2. Even though this is an outdoor barbecue consider safety in the event of an emergency and consider if it is appropriate to have a bucket of water, fire blanket or extinguisher nearby. Simply making this consideration will help in the unlikely event of an emergency.
- 3. Before lighting a fire, check wind direction and any flammable materials nearby. Remove any materials or hazards that will likely impede on the enjoyment of your fire.
- 4. DO NOT lighter fluid or petrol to start the fire or other flammable liquid it is HIGHLY DANGEROUS, instead use kindling or a starter log.
- 5. NEVER leave a fire unattended.
- 6. Fully extinguish fires when you are ready to leave the area. <u>DO NOT USE WATER TO EXTUINGUISH THIS FIRE IT WILL POTENTIALLY CRACK THE COMPONENTS</u>. Remove embers into a metal ash bin or simply spread the embers in the grill and allow to die down.
- 7. Dispose properly of ashes, using a dedicated metal container. Avoid fires during times of heightened wildfire risk or extreme heat.
- 8. Do not use with windows open in your house if the barbecue is close to the house there is a risk of toxic smoke entering the house as well as sparks or risk of fire.
- 9. Use correct tools like poker or long arm tongs if necessary to move burning coal. Fire resistant gloves or welders gauntlets are very useful too.
- 10. Never pile coal or wood too high, the higher the coal/wood is piled the larger and hotter the flame.
- 11. Do not wear loose or flammable clothing when lighting the fire this can easily catch fire and cause harm.
- 12. Do not cook while the firelighters are still burning.